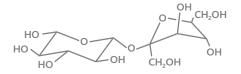
# ENSTMAN

Eastman BioSustane<sup>™</sup> SAIB NF for the development of abuse-deterrent formulations of opioid drugs Eastman BioSustane<sup>™</sup> SAIB NF is manufactured by Eastman in a dedicated Current Good Manufacturing Practices (cGMP) plant through the controlled esterification of sucrose with a mixture of acetic and isobutyric anhydrides and is highly purified by distillation. The chemical structure of BioSustane is shown in Figure 1.

## Figure 1. Chemical structure of BioSustane



Acetic anhydride Isobutyric anhydride

Distillation



Sucrose acetate isobutyrate CAS 126-13-6, 27216-37-1, or 137204-24-1

OR

OR

. CH₂OR ,CH₂OR

ÒR

R = acetyl, isobutyl, or H acetyl:isobutyl = 2:6 approx.

RO

RC

RO

Note: Product is isomeric mixture.

Property	BioSustane SAIB NF
Molar mass, g/mol	832–856
Density @ 25°C, g/mL	1.15
Flash point, Cleveland open cup, °C (°F)	260 (500)
Solubility in water, wt%	0.1
Refractive index, nD20	1.454
Hydrolysis stability (refluxed in water for 96 hours), % wt loss	0.3
Vapor pressure, mm Hg @ 20°C	40
Brookfield viscosity, cP @ 30°C @ 100°C	100,000 105

Table 1. Typical physical and chemical properties of BioSustane<sup>a</sup>

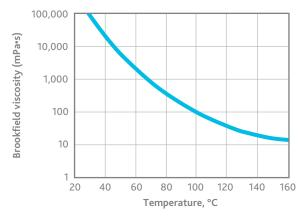
\*Properties reported here are typical of average lots. Eastman makes no representation that the material in any particular shipment will conform exactly to the listed properties.

Viscosity behavior of BioSustane is shown in Figure 2 and Figure 3.









Eastman BioSustane<sup>™</sup> SAIB NF has numerous attributes that make it useful for drug delivery applications:

- High-viscosity liquid depot for extended drug delivery in enteral, parenteral, and topical applications
- · Very good drug carrier and solvent for hydrophobic active ingredients
- Does not crystallize, so it remains amorphous at ambient temperature or when injected into tissue; this greatly facilitates a constant rate of drug delivery.
- Nonpolymeric, so it will not coagulate or precipitate when in contact with aqueous body fluids
- Soluble in many organic solvents and compatible with a wide range of materials
- The room-temperature viscosity of SAIB is significantly lowered by small amounts of organic solvent.
- Dispersible in water with the aid of organic solvents (alcohols, ketones, or esters) and surfactant, which makes it useful for making creams, ointments, and suspensions
- Bioadhesive properties; useful in transdermal, sublingual, and buccal patch applications

The use of BioSustane SAIB NF is being explored for its utility in opioid abuse drug formulations. In a model study conducted by researchers at Texas A&M's Irma Lerma Rangel College of Pharmacy, the feasibility of using BioSustane SAIB NF in opioid deterrent formulations was investigated. The scope and results of this study are presented in the following section.

# **Experimental design**

Opioid abuse is an epidemic problem in the U.S. and can be gauged by consumption level. The U.S. constitutes 5% of the world's population but consumes 80% of global opioids. The U.S. Food and Drug Administration (FDA) has taken a lead among other federal agencies in combating prescription abuse by promoting abuse-deterrent formulations (ADFs). The agency has approved 10 ADF products. Seven products are based on a physical/chemical barrier approach, while three products are based on an agonist/antagonist combination design. Most ADFs are based on Polyox<sup>™</sup>, hypromellose, or both.

**Model drug:** Pseudoephedrine hydrochloride was used as a model based on the similarity of its physicochemical properties with those of opioid drugs (oxycodone, oxymorphone, hydrocodone, hydromorphone, morphine, etc.).

# **Experimental matrix**

### Table 2. Formulations

Ingredients	Formulation									
	F1- Control	F5- Control	F1	F2	F3	F4	F5	F6	F7	F8
Pseudoephedrine HCl	30	30	30	30	30	30	30	30	30	30
BioSustane	_	_	16.78	25.17	33.56	41.95	50.34	16.78	25.17	33.56
Polyethylene oxide	151.0	117.5	151.0	142.63	134.24	125.85	117.46	—	—	_
Hydroxypropyl methylcellulose K 100 M	_	_	_	_	_	_	_	151.02	142.63	134.24
Tocopherol acetate	0.2	0.2	0.2	0.2	0.2	0.2	0.2	0.2	0.2	0.2
Microcrystalline cellulose	30	30	30	30	30	30	30	30	30	30
Magnesium stearate	2	2	2	2	2	2	2	2	2	2
Colloidal silicon dioxide	6	6	6	6	6	6	6	6	6	6
Total (mg)	219	186	236	236	236	236	236	236	236	236

Drug: 12.7%

Sucrose acetate isobutyrate level: 7.1%–21.3%

Polymer level (polyethylene oxide and/or hydroxypropyl methylcellulose): 49.8%–64.0%

Microcrystalline cellulose: 12.7%

Tocopherol acetate: 0.085%

Magnesium stearate: 0.85%

Colloidal silicon dioxide: 2.5%

## Method of addition of BioSustane SAIB NF

Method 1—Polymer (polyethylene oxide and/or hydroxypropyl methylcellulose) and tocopherol acetate are granulated with alcoholic solution of BioSustane. Formulations are uncured as well as heat cured (90°C for 30 minutes).

Method 2—Pseudoephedrine HCl, polymer (polyethylene oxide and/or hydroxypropyl methylcellulose), and tocopherol acetate are granulated with alcoholic solution of BioSustane. Formulations are uncured as well as heat cured (90°C for 30 minutes).

## **Abuse deterrence evaluation**

Those choosing to abuse opioid medications for nontherapeutic or recreational reasons often chew the pill to release the drug quickly, or more commonly, crush it for inhalation or solubilize it for injection. The goal of most abuse deterrent formulations is to impose mechanical barriers that make crushing or chewing the pill difficult.

## Tablet hardness/mechanical strength

Biting force of a human is approximately 50 kg or 490 N. The hardness of SAIB formulations is >490 N after heat curing. Therefore, BioSustane does not interfere with crush-resistant properties of Polyox<sup>™</sup> polymer. Crush-resistant formulations are difficult to manipulate, and abusers must make great effort to manipulate these formulations.

Formulation	Method of manufacturing	Uncured	Cured	
Uncured		Hardness (force to fracture, N)		
F1(1)		58.3 ± 1.2	>490	
F2(1)	Method 1	36.4 ± 3.3	>490	
F3(1)		31.2 ± 1.0	>490	
F4(1)		17.0 ± 0.9	>490	
F5(1)		22.0 ± 3.5	>490	
F1(2)		$45.4 \pm 4.0$	>490	
F2(2)		31.4 ± 3.6	>490	
F3(2)		29.1 ± 3.0	>490	
F4(2)	Method 2	25.8 ± 1.8	>490	
F5(2)		18.5 ± 1.6	>490	
F1-Control		41.5 ± 0.4	>490	
F5-Control		53.5 ± 12.5	>490	

#### Table 3. Tablet hardness measurements

### Nasal abuse assessment

Formulations have nasal abuse potential if they can be powdered to particles of  $<500 \mu m$ . Each formulation was ground in a standard coffee grinder for one minute and three minutes and then the particle size distributions were determined.

Formulation	Method of manufacturing	Grinding time (min)	% retained on sieve #18	D <sub>10</sub> (μm)	D <sub>50</sub> (μm)	D <sub>90</sub> (μm)
Uncured						
F1(1)	Method 1	1	3.8	2.6 ± 1.4	21.6 ± 10.8	58.4 ± 9.5
F2(1)			5.2	9.1 ± 0.5	98.8 ± 9.9	291.2 ± 11.6
F3(1)			6.1	4.8 ± 1.2	93.2 ± 10.3	339.6 ± 17.5
F4(1)			9.2	15.9 ± 7.1	129.9 ± 20.6	320.4 ± 35.3
F5(1)	-		19.5	25.0 ± 6.8	148.1 ± 7.5	346.4 ± 12.6
F1(2)			0.0	7.1 ± 3.5	90.0 ± 4.0	268.9 ± 6.2
F2(2)			0.5	8.6 ± 0.3	95.4 ± 2.2	291.1 ± 6.5
F3(2)			4.6	14.6 ± 8.3	100.1 ± 3.9	357.4 ± 48.8
F4(2)	Method 2		9.0	17.4 ± 0.5	139.9 ± 6.5	327.5 ± 31.9
F5(2)			17.5	28.7 ± 7.1	148.0 ± 9.5	319.5 ± 18.5
F1-Control	-		0.0	0.7 ± 0.9	33.2 ± 14.0	241.7 ± 11.0
F5-Control	-		0.0	1.4 ± 1.0	64.2 ± 8.9	266.4 ± 7.6
Cured						
F1(1)		3	18.7	2.3 ± 0.6	75.3 ± 4.7	372.7 ± 6.1
F2(1)	_		22.8	2.5 ± 1.9	82.3 ± 7.0	395.7 ± 14.4
F3(1)	Method 1		27.7	4.7 ± 0.1	94.1 ± 3.3	388.8 ± 27.5
F4(1)			28.2	11.6 ± 0.7	144.8 ± 9.9	387.2 ± 12.0
F5(1)			47.9	41.6 ± 6.9	216.0 ± 18.0	421.3 ± 32.5
F1(2)			13.8	4.4 ± 0.2	70.2 ± 3.0	349.3 ± 6.5
F2(2)	Method 2		16.0	3.9 ± 0.1	77.7 ± 2.4	369.6 ± 0.9
F3(2)			21.3	5.3 ± 0.2	123.4 ± 8.7	381.5 ± 8.0
F4(2)			26.7	11.1 ± 1.3	126.4 ± 4.1	374.5 ± 25.4
F5(2)			29.6	16.8 ± 0.4	144.5 ± 7.4	367.4 ± 14.5
F1-Control	NA		13.8	1.5 ± 0.0	13.3 ± 2.3	338 ± 6.4
F5-Control	NA		22.0	$1.1 \pm 0.0$	7.3 ± 1.7	284.6 ± 9.4

## Table 4. Particle size distribution after grinding

Addition of SAIB increases the particle size, and up to 47% of the ground powder is >1 mm. See Figure 4.

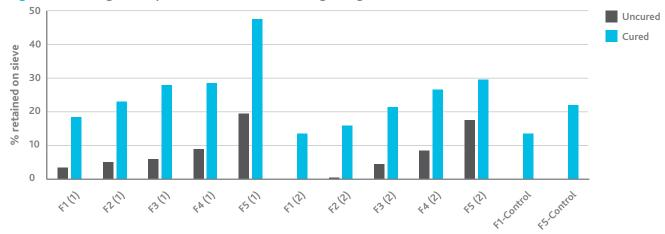


Figure 4. Percentage tablet powder retained on sieve after grinding

## Oral and parenteral abuse assessments

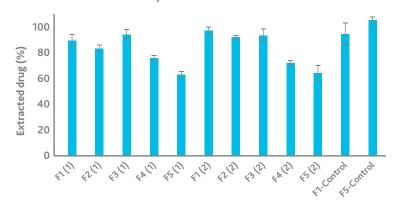
Abusers attempt to extract the drug in commonly used solvents and then ingest or inject for immediate euphoric effect. Extraction studies were performed on intact and powdered tablets to evaluate the potential of pseudoephedrine extraction using various solvents and conditions (Table 5). Intact tablets or powdered tablets were added to a beaker containing 100 mL or 10 mL of solvent. The sample container was stirred for 15 seconds before withdrawing a sample of 100  $\mu$ L for analysis. Samples were diluted before injecting into HPLC system. All studies were performed in triplicate.

	-	-			
Extraction solvent	Solvent volume	Temperature	Sample	Time	
Water	100	RT	Intact and powdered	5 min and 30 min	
Ethanol	100	RT	Intact and powdered	5 min and 30 min	
0.1 N HCl	100	RT	Intact and powdered	5 min and 30 min	
0.1 NaOH	100	RT	Intact and powdered	5 min and 30 min	

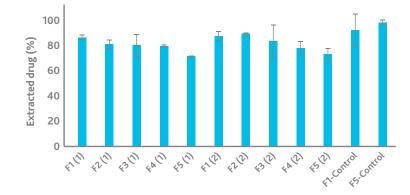
#### Table 5. Conditions for extraction of pseudoephedrine HCl



Amount of extracted drug in 100 mL water from powdered uncured formulations



Amount of extracted drug in 100 mL 0.1 N HCI from powdered uncured formulations



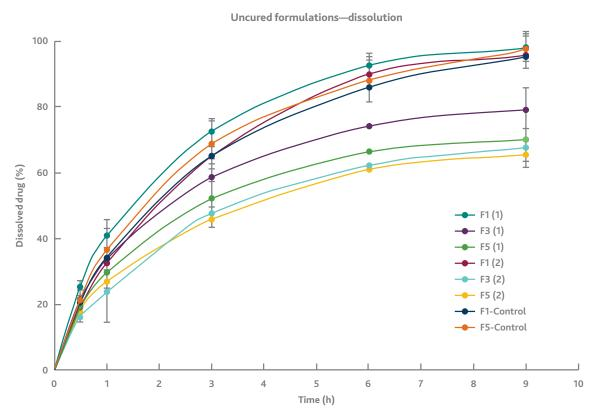
The addition of SAIB decreases the amount of extracted drug by 41.3%–42.5%, 24.8%–26.1%, and 37.4%–50.6% in water, 0.1 N HCl, and 0.1 N NaOH solvents, respectively, when compared with control formulations.

Extraction of powdered cured and uncured formulations with ethanol and evaporation of the solvent leads to a sticky mass unsuitable for parenteral or nasal delivery.

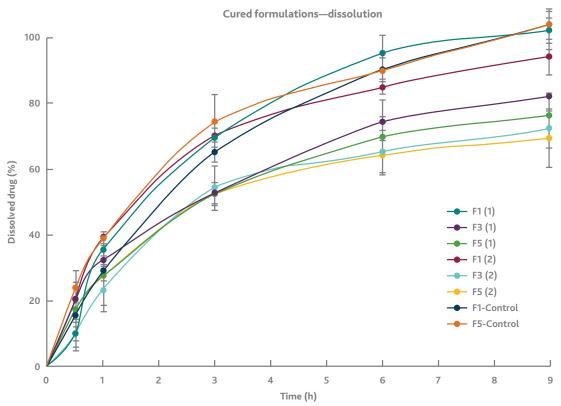
## Dissolution

Dissolution testing was performed in USP apparatus 1 with spindle speed of 100 rpm. All tablets were tested in dissolution medium of 900 mL of water at 37°C for 9 h. Samples of 1 mL were withdrawn and filtered through nylon filters (0.45  $\mu$ m, 25 mm). The drug dissolved was determined by HPLC method. The experiments were performed in triplicate.





#### Figure 7. Dissolution of cured formulations



Note: Additional data available on request through your Eastman representative.

## Conclusions

- SAIB is a legitimate deterrence tool for opioid drug formulations based on results from experiments involving particle size reduction, tablet hardness, and water and alcohol extraction.
- When compared with control formulations, addition of SAIB decreases the amount of extracted drug by 41.3%–42.5%, 24.8–26.1%, and 37.4%–50.6% when extracted with water, 0.1 N HCl, and 0.1 N NaOH, respectively. It is expected that formulations containing SAIB will deter abusers from pursuing oral, nasal, and parenteral routes.
- Extraction with organic solvents yields sticky residues that are difficult to abuse by various routes (injection, ingestion, nasal, etc.).
- Opioid dissolution profile is heavily influenced by the amount of SAIB in the formulation.

## **Regulatory status**

Eastman BioSustane<sup>™</sup> SAIB NF is manufactured in a dedicated facility in accordance with Current Good Manufacturing Practices as provided for in the *Joint International Pharmaceutical Excipient Council—Pharmaceutical Quality Group Good Manufacturing Practices Guide for Pharmaceutical Excipients 2006* and meets specifications listed in the current product sales specification (Specification No. 21404). Drug Master File 19694 is on file with the U.S. FDA. BioSustane (sucrose acetate isobutyrate) is listed in the FDA Inactive Ingredient Database (IID) and has a published United States Pharmacopeia-National Formulary (USP-NF) monograph.

# Packaging

Eastman BioSustane<sup>™</sup> SAIB NF is packaged in epoxy phenolic-lined 215.4-kg (475-lb) net weight steel drums.

# Storage and handling

Stability studies have been conducted on samples of BioSustane stored in epoxy phenolic-lined steel drums. The drums of material were stored in stability chambers under controlled conditions of 30°C/60% relative humidity in Kingsport, Tenn. Based on these studies, BioSustane should retain its sales specification properties for three years when stored in its original unopened container and protected from excessive light, moisture, and extremes in temperature.



Eastman Corporate Headquarters P.O. Box 431 Kingsport, TN 37662-5280 U.S.A.

U.S.A. and Canada, 800-EASTMAN (800-327-8626) Other locations, +(1) 423-229-2000

www.eastman.com/locations

Although the information and recommendations set forth herein are presented in good faith, Eastman Chemical Company ("Eastman") and its subsidiaries make no representations or warranties as to the completeness or accuracy thereof. You must make your own determination of its suitability and completeness for your own use, for the protection of the environment, and for the health and safety of your employees and purchasers of your products. Nothing contained herein is to be construed as a recommendation to use any product, process, equipment, or formulation in conflict with any patent, and we make no representations or warranties, express or implied, that the use thereof will not infringe any patent. NO REPRESENTATIONS OR WARRANTIES, EITHER EXPRESS OR IMPLIED, OF MERCHANTABILITY, FITNESS FOR A PARTICULAR PURPOSE, OR OF ANY OTHER NATURE ARE MADE HEREUNDER WITH RESPECT TO INFORMATION OR THE PRODUCT TO WHICH INFORMATION REFERS AND NOTHING HEREIN WAIVES ANY OF THE SELLER'S CONDITIONS OF SALE.

Safety Data Sheets providing safety precautions that should be observed when handling and storing our products are available online or by request. You should obtain and review available material safety information before handling our products. If any materials mentioned are not our products, appropriate industrial hygiene and other safety precautions recommended by their manufacturers should be observed.

© 2021 Eastman. Eastman brands referenced herein are trademarks of Eastman or one of its subsidiaries or are being used under license. The ® symbol denotes registered trademark status in the U.S.; marks may also be registered internationally. Non-Eastman brands referenced herein are trademarks of their respective owners.